

SPECIALIZING IN CUSTOM MIRROR WARDROBE DOORS

MANUFACTURER OF A HEAVY DUTY, QUALITY MIRROR DOOR WITH MANY GREAT FEATURES

M-2000 SERIES CAPITOL

- Full length mohair in head track for quiet slide (see detail A).
- Heavy Duty

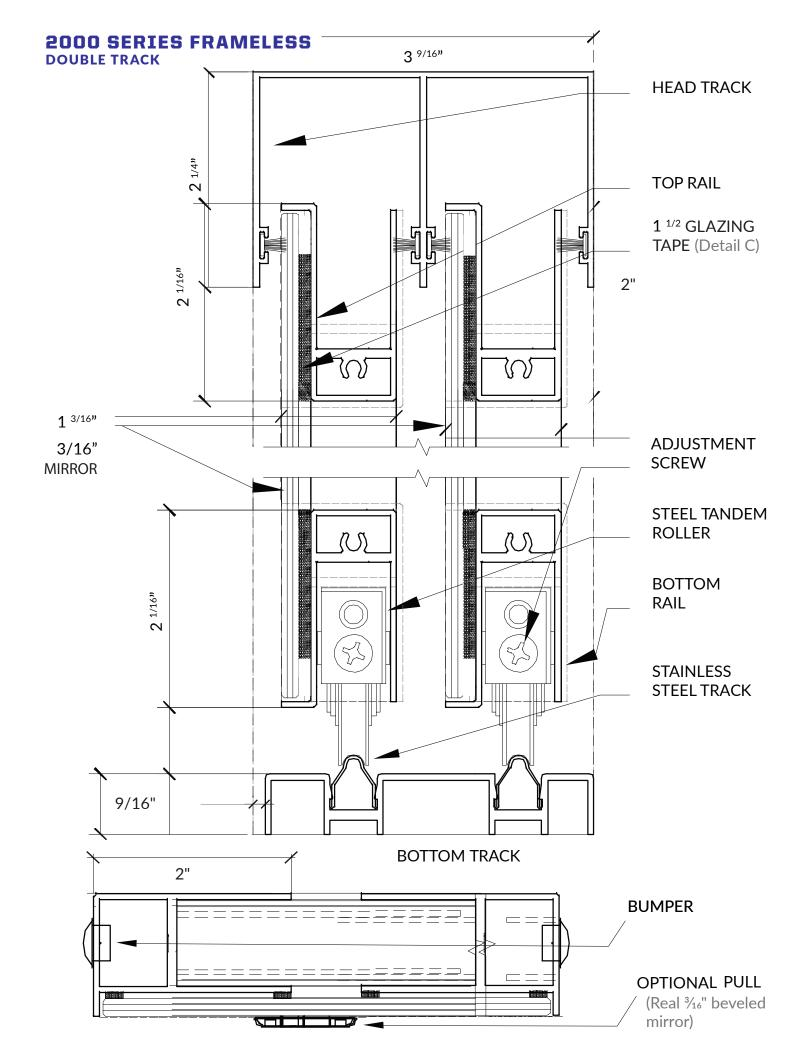
 aluminum bottom
 track, with a
 thick guage
 stainless steel
 track that snaps
 in and conseals
 installation screws

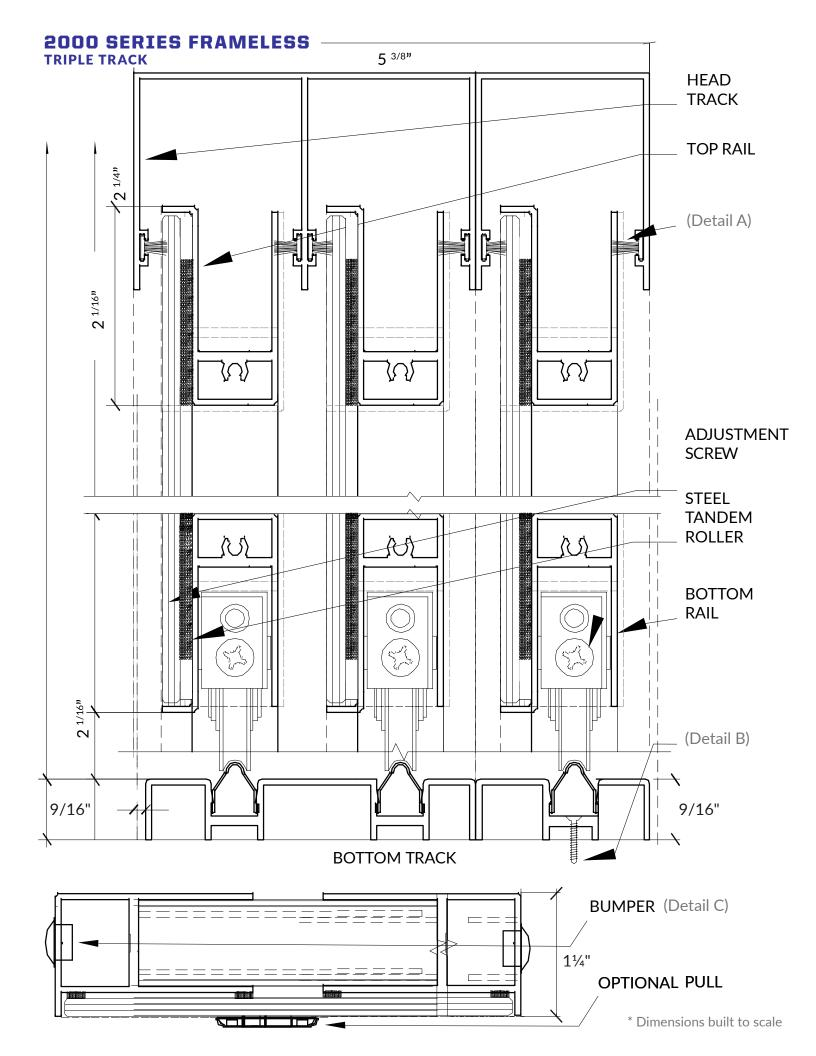
 (see detail B).





- Mirror is ¾6 thick with Cat 2 Safety backing
- Soft vinyl
 bumpers that hide
 assembly screws
 and allows for a
 soft cushion close
 (see detail C).
- 1^{1/2}" two sided glazing tape on all four edges of mirror (see detail D).
- Mirror is provided with a flat polish on all four edges, or a 1" vertical bevel.



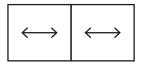


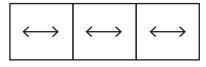
AT MCCOY DOORS & MORE, WE DESIGN TOP OF THE LINE MIRROR WARDROBE DOORS.

From the tandem steel rollers, to the unique stainless steel track inserted into the threshold, to the extrusions themself that have thicker walls, the components we choose make for a sturdier, easier rolling door. With ease, we can make our 2000 series door up to 8 feet tall.

We have a "can do" attitude that focuses on the needs of the customer. We ensure our best to do whatever possible to fulfill the happiness of our clients.

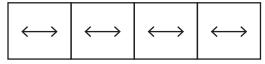
AVAILABLE CONFIGURATIONS





The standard two track system

The three panel configuration with triple track option



Option available in two and four track systems.



Heavy duty aluminum bottom track. Snap-in commercial grade stainless steel track to conceal screws

Try our services and we guarantee you will not be disapppointed with the final product!

PARTS BREAKDOWN



Commercial grade steel tandem rollers 4 wheels per panel ($1^{\frac{1}{2}}$ " wheels).



Hollow vertical extrusion that allows for rigid tall panels

3 METAL COLORS



Brushed Nickel

Bright Dip Clear

Dark Bronze

